Financial Update December 2021

Apportionment Collections

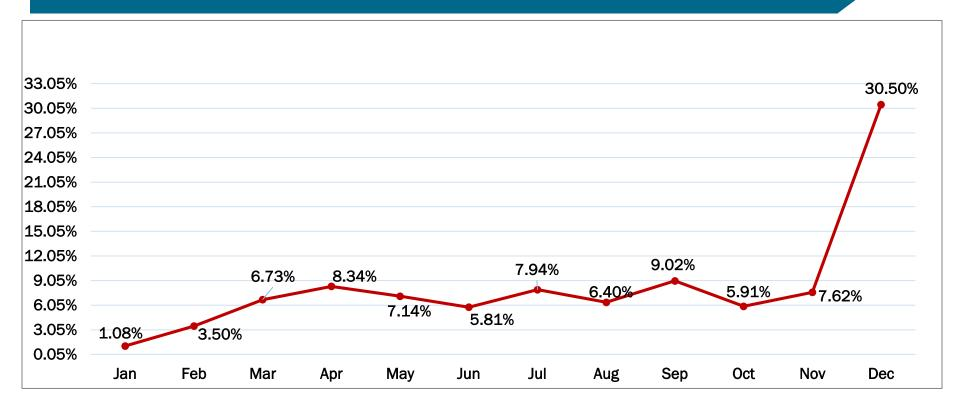
Jurisdictional Apportionments – YTD December 2021

Figures In thousands	YTD						YTD Collec	ction Rate	YTD vs 2020			
Apportioned Fund		2021		2020	202	21 Apport.	2020 Apport.	2021	2020		*	Coll %
World Service	\$	57,620	\$	60,098	\$	79,479	\$ 77,848	72.5%	77.2%	\$	(2,478)	-4.7%
Episcopal	\$	22,086	\$	19,933	\$	23,537	\$ 23,054	93.8%	86.5%	\$	2,153	7.4%
Ministerial Education	\$	14,685	\$	15,673	\$	20,133	\$ 19,720	72.9%	79.5%	\$	(988)	-6.5%
Black College	\$	8,474	\$	8,388	\$	10,708	\$ 10,488	79.1%	80.0%	\$	86	-0.8%
General Administration	\$	7,124	\$	7,029	\$	9,438	\$ 9,244	75.5%	76.0%	\$	95	-0.6%
Africa University	\$	2,033	\$	2,074	\$	2,396	\$ 2,347	84.8%	88.4%	\$	(41)	-3.5%
Interdenom. Cooperation	\$	864	\$	1,669	\$	2,099	\$ 2,056	41.2%	81.1%	\$	(804)	-40.0%
						·					·	
Total	\$	112,886	\$	114,863	\$	147,791	\$ 144,757	76.4%	79.3%	\$	(1,977)	-3.0%

- Overall Collection Rate = 76.4% vs. 79.3% in 2020
- Episcopal Fund Collection Rate = 93.8% vs. 86.5% in 2020
- World Service Collection Rate = 72.5% vs. 77.2% in 2020
- General Administration Collection Rate = 75.5% vs. 76% in 2020
- Interdenominational. Cooperation Fund = 41.2% vs. 81.1% in 2020

Based upon the variations in the collection rates, it appears many conferences are paying based upon the current proposed budget to General Conference and not the actual apportionments.

Jurisdictional 2021 Collection Rates by Month – All Funds



2021 Collection rate is 76.4% vs. 79.3% in 2020.

Jurisdictional 2021 Collections by Month – All Funds



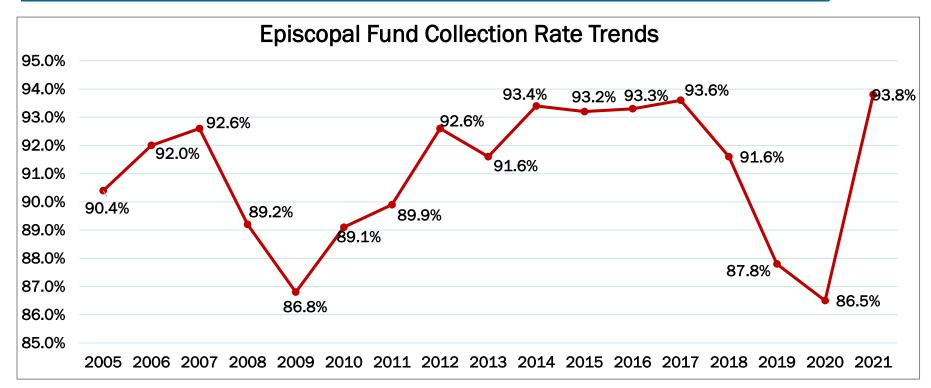
Total Collections in 2021 is \$113k vs. \$115k in 2020.

Jurisdictional Apportionment Collections – Month of December

								a		Change	
Apportioned Fund	2017	2018	2019	2020	2021	Change fro	m 201/	Change fro	om 2020	Avg 2017-2020	
World Service	19,839	19,949	19,356	20,858	17,927	(1,912)	-10%	(2,931)	-16%	(2,073)	-11%
Episcopal	5,681	5,561	5,557	6,376	5,848	167	3%	(528)	-9%	54	1%
Ministerial Education	5,096	4,979	4,840	5,265	4,810	(286)	-6%	(455)	-9%	(235)	-5%
Black College	2,645	2,639	2,609	2,715	2,631	(14)	-1%	(84)	-3%	(21)	-1%
General Administration	2,306	2,287	2,252	2,197	2,207	(98)	-4%	10	0.4%	(53)	-2%
Africa University	586	610	651	724	627	41	7%	(97)	-16%	(16)	-2%
Interdenom. Cooperation	512	511	497	623	385	(128)	-25%	(239)	-62%	(151)	-34%
Total	36,665	36,536	35,762	38,758	34,435	(2,230)	-6%	(4,324)	-13%	(2,496)	-7.0 %

- December 2021 collections:
 - Compared to years 2017 through 2020, collections are down for all funds with the exceptions listed below:
 - Collections for the Episcopal Fund compared to years 2017, 2018 and 2019 are up between 3% to 5%.
 - Collections for the Black College Fund compared to year 2019 is up by 1%.
 - Collections for the General Administration Fund compared to year 2020 is up by 0.4%
 - Collections for the Africa University Fund compared to years 2017 and 2018 are up by 7% and 3% respectively.
 - Compared to the change from average collections in 2017-2020, collections are down by 7% for all funds except the Episcopal Fund which is up by 1%.

Jurisdictional Apportionments – Episcopal Fund

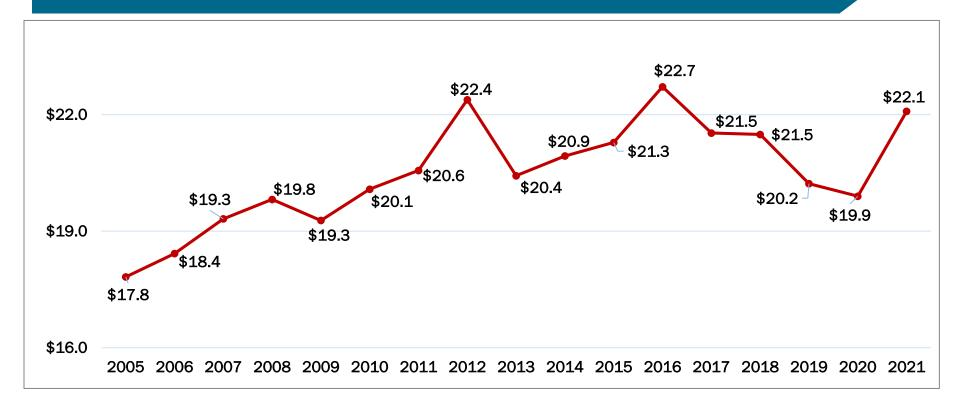


2021 collection rate is 93.8% vs, 86.5% in 2020.

2021 is the highest collection rate since 2005.

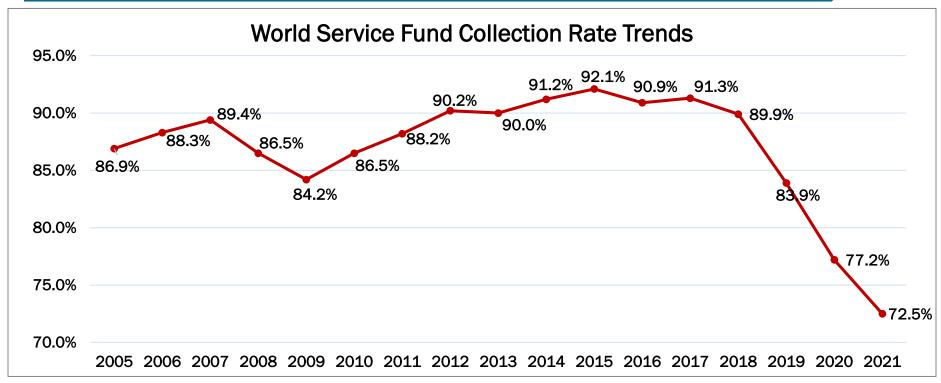
2020 is the lowest collection rate since 2005.

Episcopal Fund Collection Trend in Millions of \$



2021 collections are \$2.15 Million or 7.4% higher compared to 2020 collections. Year 2016 has the highest collections since 2005. 2021 is \$600k less than year 2016.

Jurisdictional Apportionments – World Service Fund

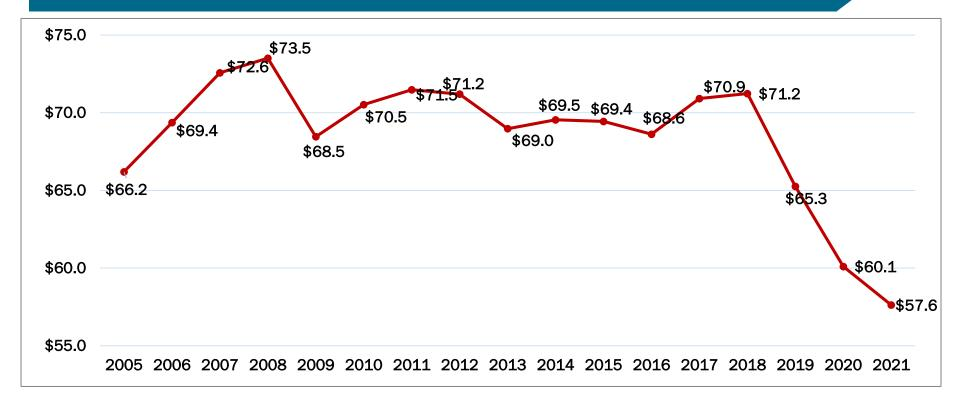


2021 collection rate is 72.5% vs, 77.2% in 2020.

2015 is the highest collection rate since 2005.

2021 is the lowest collection rate since 2005.

World Service Fund Collection Trend in Millions of \$

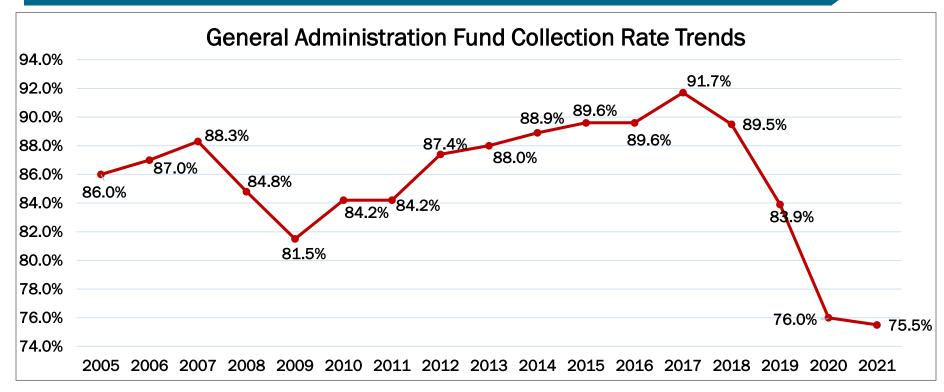


2021 collections are \$2.5 Million or 4.7% lower compared to 2020 collections.

Year 2008 has the highest collections since 2005.

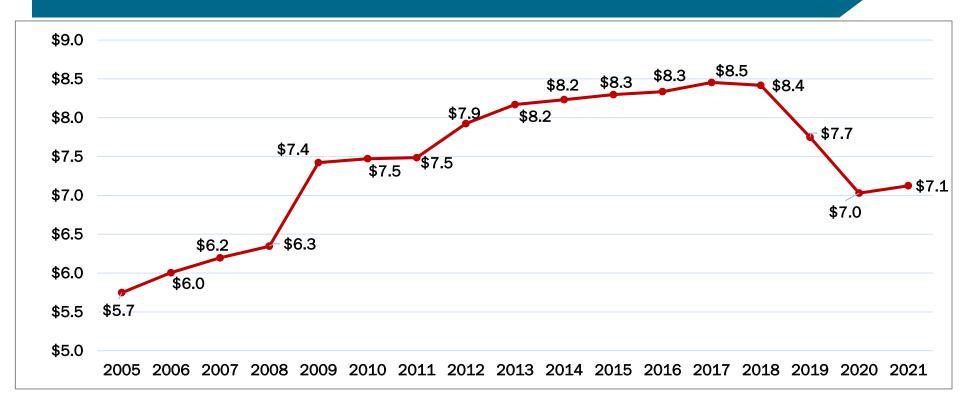
Year 2021 has the lowest collections since 2005.

Jurisdictional Apportionments-General Administration Fund



2021 collection rate is 75.5% vs. 76% in 2020. 2021 is the lowest collection rate since 2005.

General Admin Fund Collection Trend in Millions of \$



2021 collections are \$95k higher compared to 2020 collections. Year 2005 has the lowest collections.

Central Conference Apportionments – YTD December 2021

Figures In thousands	YTD								YTD Collec	ction Rate	YTD vs 2020		
								2020					
Apportioned Fund		2021		2020	20	2021 Apport.		Apport.	2021	2020		\$	Coll %
Episcopal	\$	656	\$	572	\$	1,074	\$	1,044	61.1%	54.8%	\$	84	6.3%
General Administration	\$	166	\$	129	\$	430	\$	419	38.6%	30.7%	\$	37	7.9%
Total	\$	822	, \$	700	\$	1,504	\$	1,462	54.6%	47.9%	\$	122	6.8%

												% Chg	2021 vs	
													Total	2020 Coll.
Region	20	21 Apport.	2	021 Paid	2021%	20	2020 Apport.		020 Paid	2020%	\$ Chg		Collected	%
Africa	\$	1,174,661	\$	261,958	22.3%	\$	1,146,293	\$	179,916	15.7%	\$	82,042	45.6%	6.6%
Europe	\$	218,657	\$	482,805	220.8%	\$	212,887	\$	474,798	223.0%	\$	8,008	1.7%	-2.2%
Philippines	\$	110,841	\$	77,052	69.5%	\$	103,153	\$	45,406	44.0%	\$	31,646	69.7%	25.5%
Total	\$	1,504,159	\$	821,815	54.6%	\$	1,462,332	\$	700,120	47.9%	\$	121,695	17.4%	6.8%

- Overall Collection Rate = 54.6% vs. 47.9% in 2020
- 9 Episcopal Areas paid equal or more than 100% of their apportionments (3 in Europe, 5 in Africa & 1 in the Philippines)
- 10 Episcopal Areas paid less than 100% of their apportionments (7 in Africa, 1 in Europe and 2 in the Philippines)
- 1 Episcopal Area in Africa did not pay any apportionments

Jurisdictional and Central Conference Apportionments YTD December 2021

Figures In thousands	YTD							2020	YTD Collection Rate			YTD vs 2020			
	2021 2020 20		202	21 Apport.	Apport.		2021	2020		\$	Coll %				
World Service	\$	57,620	\$	60,098	\$	79,479	\$	77,848	72.5%	77.2%	\$	(2,478)	-4.7%		
Episcopal	\$	22,742	\$	20,505	\$	24,611	\$	24,098	92.4%	85.1%	\$	2,237	7.3%		
Ministerial Education	\$	14,685	\$	15,673	\$	20,133	\$	19,720	72.9%	79.5%	\$	(988)	-6.5%		
Black College	\$	8,474	\$	8,388	\$	10,708	\$	10,488	79.1%	80.0%	\$	86	-0.8%		
General Administration	\$	7,290	\$	7,158	\$	9,868	\$	9,662	73.9%	74.1%	\$	133	-0.2%		
Africa University	\$	2,033	\$	2,074	\$	2,396	\$	2,347	84.8%	88.4%	\$	(41)	-3.5%		
Interdenom. Cooperation	\$	864	\$	1,669	\$	2,099	\$	2,056	41.2%	81.1%	\$	(804)	-40.0%		
Total	\$	113,708	\$:	115,563	\$	149,295	\$	146,220	76.2%	79.0%	\$	(1,855)	-2.9%		

- Overall Collection Rate = 76.2% vs. 79% in 2020
- World Service Collection Rate = 72.5% vs. 77.2% in 2020
- Episcopal Fund Collection Rate = 92.4% vs. 85.1% in 2020
- General Administration Collection Rate = 73.9% vs. 74.1% in 2020
- ICF Collection Rate = 41.2% vs. 81.1% in 2020

UMC SUPP@RT



THE UNITED METHODIST CHURCH

CONTACT



1 Music Circle North Nashville, TN 37167



615-329-3393



rking@gfca.org



www.gcfa.org